Weekly Coronavirus Disease 2019 (COVID-19) Surveillance Report





Tuesday, May 19, 2020

Data through week ending 5/16/2020

Summary of Confirmed COVID-19 Cases, San Diego County Residents

Cases

5,836

Median Age

46

Range 0-102

Deaths

209

Median Age

78

Range 23-101

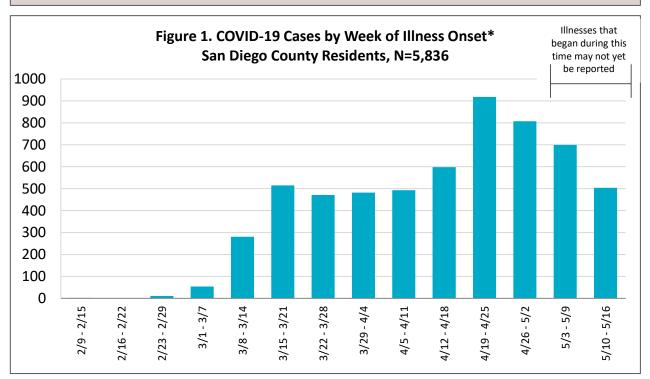
Outbreaks

74

Percentage in **Congregate Settings**

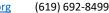
69%

COVID-19 Cases by Onset* Week



^{*}When onset date is unavailable, specimen collection date, date of death, or date reported is used instead.











Weekly Coronavirus Disease 2019 (COVID-19) Surveillance Report

Tuesday, May 19, 2020

Data through week ending 5/16/2020

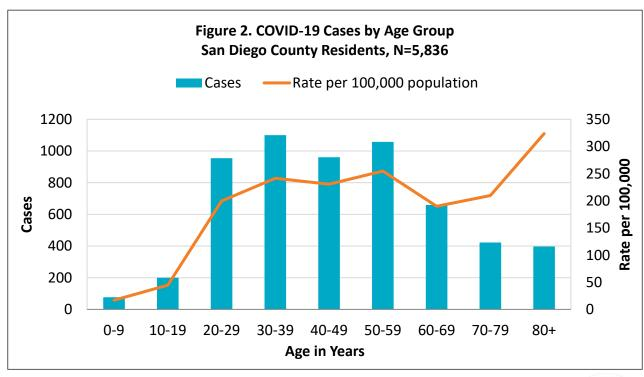
Summary of San Diego County COVID-19 Cases and Deaths

Confirmed cases	5,836	Deaths	209
Hospitalizations	1,104 (19%)	Underlying Conditions	202 (97%)
Illness onset date range*	2/14/2020-5/16/2020	Death date range	3/21/2020-5/15/2020
Median age	46 years	Median age	78 years
Age range	0-102 years	Age range	23-101 years
Male	2,945 (51%)	Male	116 (56%)
Female	2,879 (49%)	Female	93 (44%)
Healthcare workers	732 (13%)		

^{*}When onset date is unavailable, specimen collection date, date of death, or date reported is used instead.

Note: percentage hospitalized and healthcare workers are calculated based on the total number of cases; information may be unknown in some cases.

Demographic Summary of COVID-19 Cases







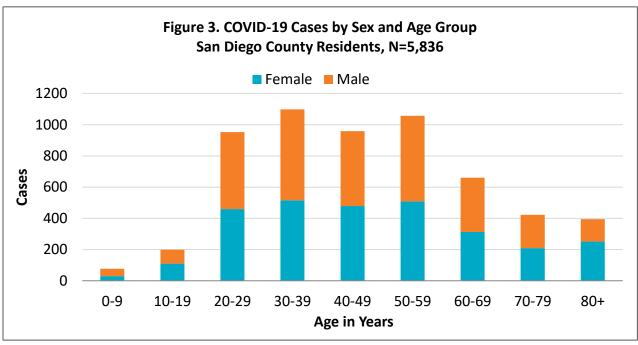


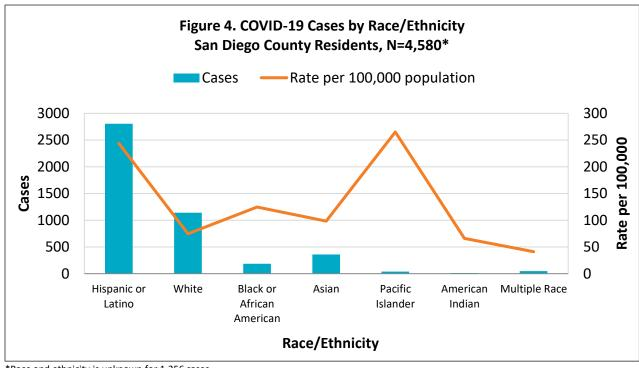
Weekly Coronavirus Disease 2019 (COVID-19) Surveillance Report

Tuesday, May 19, 2020

Data through week ending 5/16/2020

Demographic Summary of COVID-19 Cases (Continued)





^{*}Race and ethnicity is unknown for 1,256 cases.





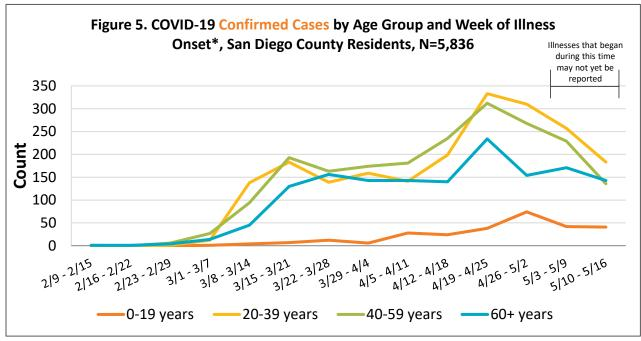


Weekly Coronavirus Disease 2019 (COVID-19) Surveillance Report

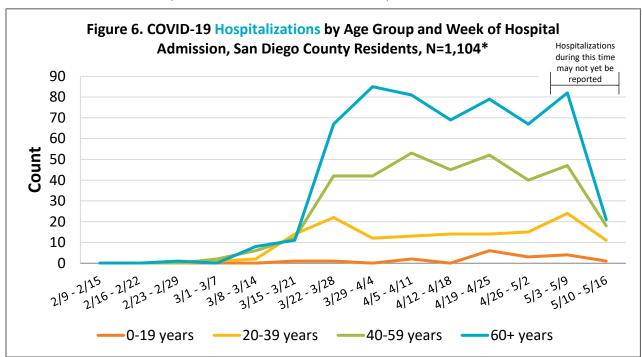
Tuesday, May 19, 2020

Data through week ending 5/16/2020

COVID-19 Cases and Hospitalizations by Age and Week



^{*}When onset date is unavailable, specimen collection date, date of death, or date reported is used instead.



^{*}Admit date and age are unknown for some hospitalizations.







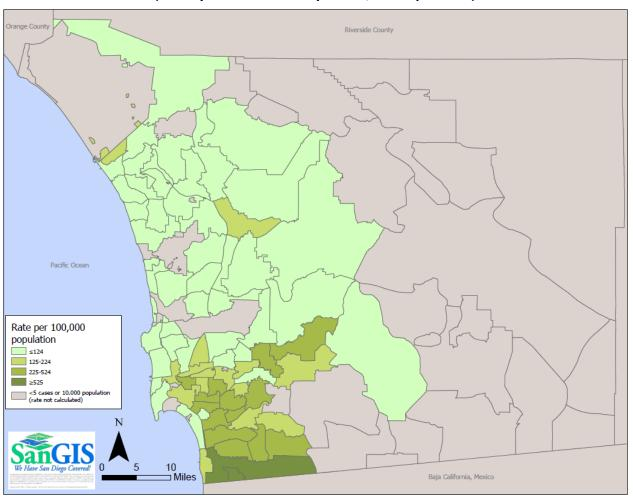


Tuesday, May 19, 2020

Data through week ending 5/16/2020

COVID-19 Cases by Geography

Figure 7. COVID-19 Rates by Zip Code of Residence, San Diego County (Countywide Rate = 175 per 100,000 Population)



Rates calculated using 2018 population estimates from the San Diego Association of Governments. Rates not calculated for counts under 5 cases or populations less than 10,000. Zip code is zip code of residence, which may not be location of exposure.





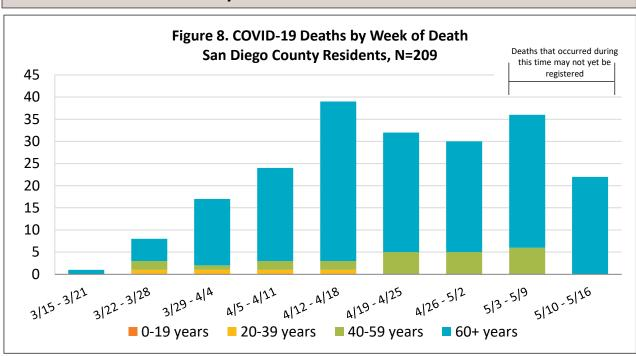


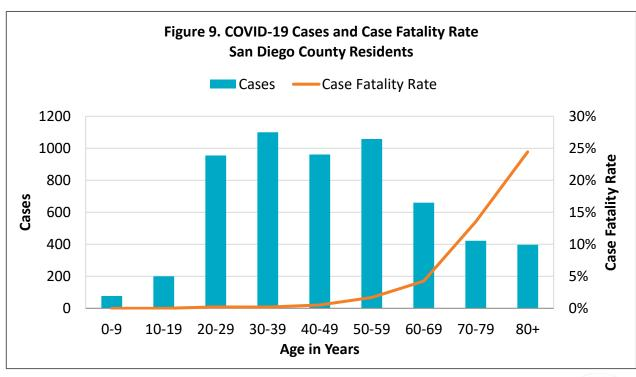
Weekly Coronavirus Disease 2019 (COVID-19) Surveillance Report

Tuesday, May 19, 2020

Data through week ending 5/16/2020

Summary of COVID-19-associated Deaths







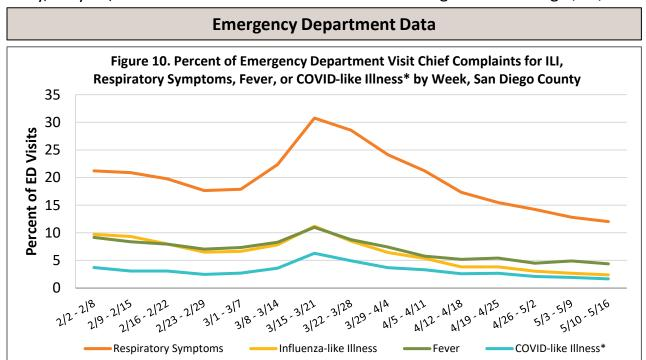




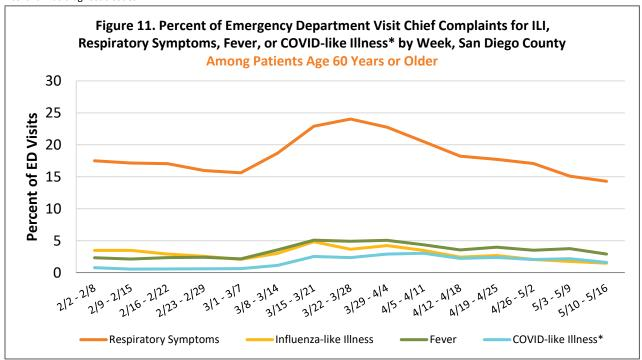
Weekly Coronavirus Disease 2019 (COVID-19) Surveillance Report

Tuesday, May 19, 2020

Data through week ending 5/16/2020



Categories are not mutually exclusive. *COVID-like Illness includes fever and cough, shortness of breath, or difficulty breathing OR coronavirus diagnostic codes.



Categories are not mutually exclusive. *COVID-like Illness includes fever and cough, shortness of breath, or difficulty breathing OR coronavirus diagnostic codes.

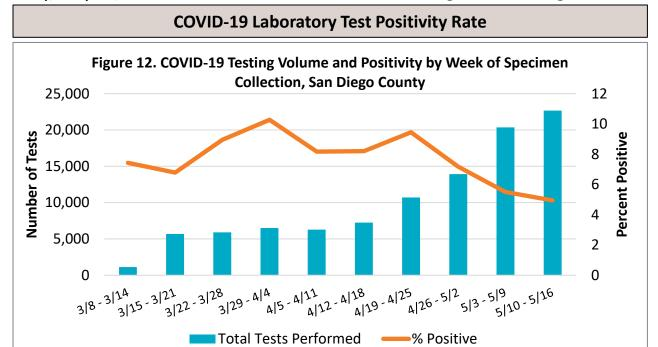




Weekly Coronavirus Disease 2019 (COVID-19) Surveillance Report

Tuesday, May 19, 2020

Data through week ending 5/16/2020



Includes PCR tests performed by COSD Public Health, hospital, and reference laboratories and reported via Electronic Laboratory Reporting (ELR). Excludes invalid, indeterminate, and unsatisfactory results.

COVID-19 Watch Data Sources

The following sources of data are used to produce this report:

- **COVID-19 case reports:** Medical providers and laboratories report individual cases of PCR-confirmed COVID-19 via fax or electronic laboratory reporting (ELR) to the County of San Diego Epidemiology Unit.
- COVID-19 deaths: The County of San Diego requests that all deaths related to COVID-19 be reported for surveillance purposes. Medical facilities may report these deaths directly to the Epidemiology Unit or they may be identified by the Office of Vital Records through death certificate registration. The Epidemiology Unit compiles the data, and only reports deaths that can be verified by a death certificate or medical record.
- Emergency Department Chief Complaint Data: Electronic emergency department data are reported to the Epidemiology Unit daily. The number of respiratory chief complaints and the number of total emergency department visits are used to calculate percentages for all respiratory-related visits and visits specific to influenza-like illness, cough, cold, fever, and COVID.
- COVID-19 outbreaks:
 - Institution/congregate settings: Two or more cases (residents and/or employees), with COVID-19 acute respiratory illness with symptom onset within 14-days of each other, at least one case is laboratoryconfirmed for COVID-19.
 - o Community settings: Three or more laboratory-confirmed COVID-19 cases in different households in a cluster of COVID-19 associated acute respiratory illness. Must have public health importance.
- **SANDAG population estimates, vintage 2018:** Rates are calculated using 2018 population estimates from the San Diego Association of Governments. Rates are not calculated for counts under five cases.

The purpose of the weekly **COVID-19 Watch** is to summarize current COVID-19 surveillance in San Diego County. **Data are preliminary and may change due to delayed reporting and additional information obtained during investigations.**

